## Vermont settings ALVIERA

R - Acara





# Pampanga as a Growth Center





# Investment Destinations







#### INDUSTRIAL **ESTABLISHMENTS**

The park will feature food manufacturing, plastic packaging, motorcycle parts & electronics

#### **BUSINESS**

Heightened business is expected due to presence of locators

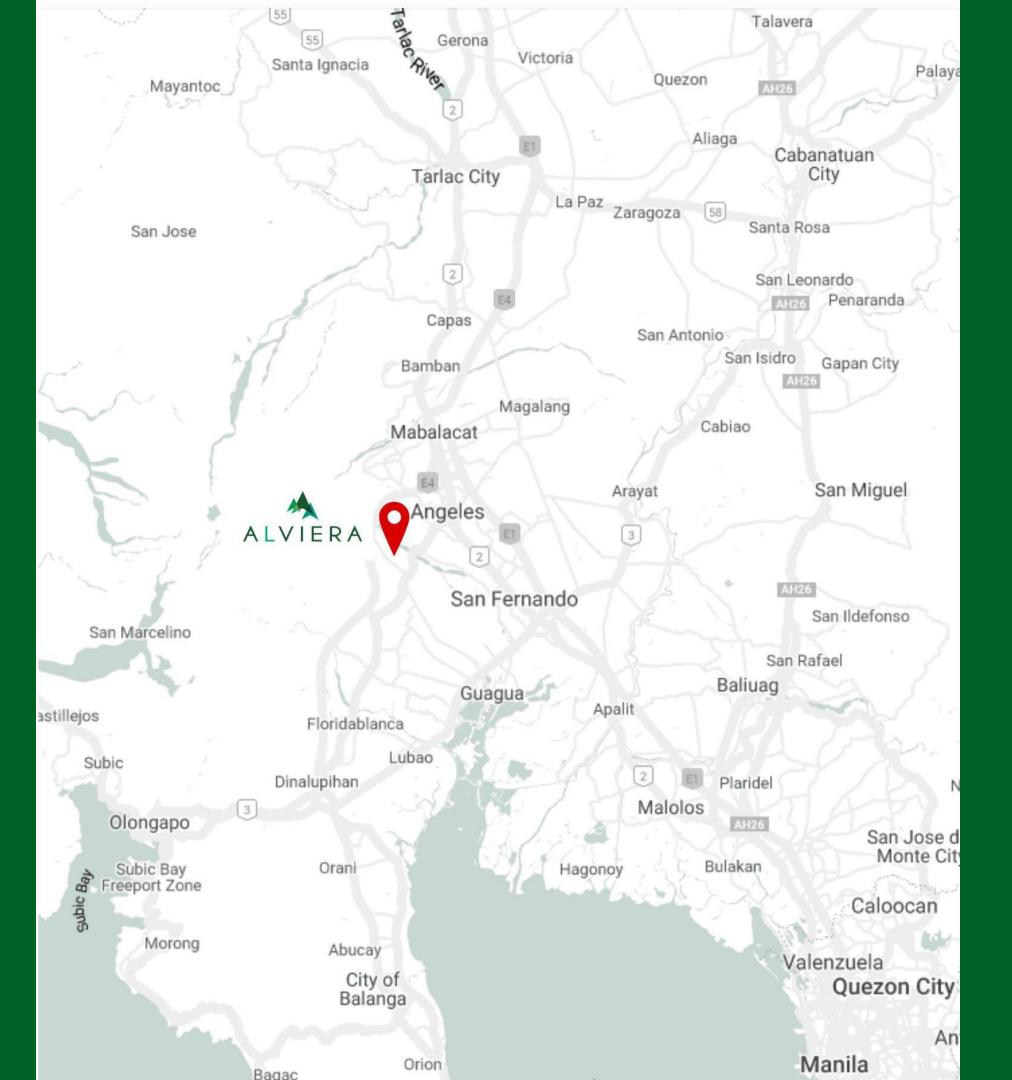
#### INSTITUTIONAL

Rising educational hub which offers specialized courses from both national & international academic institutions

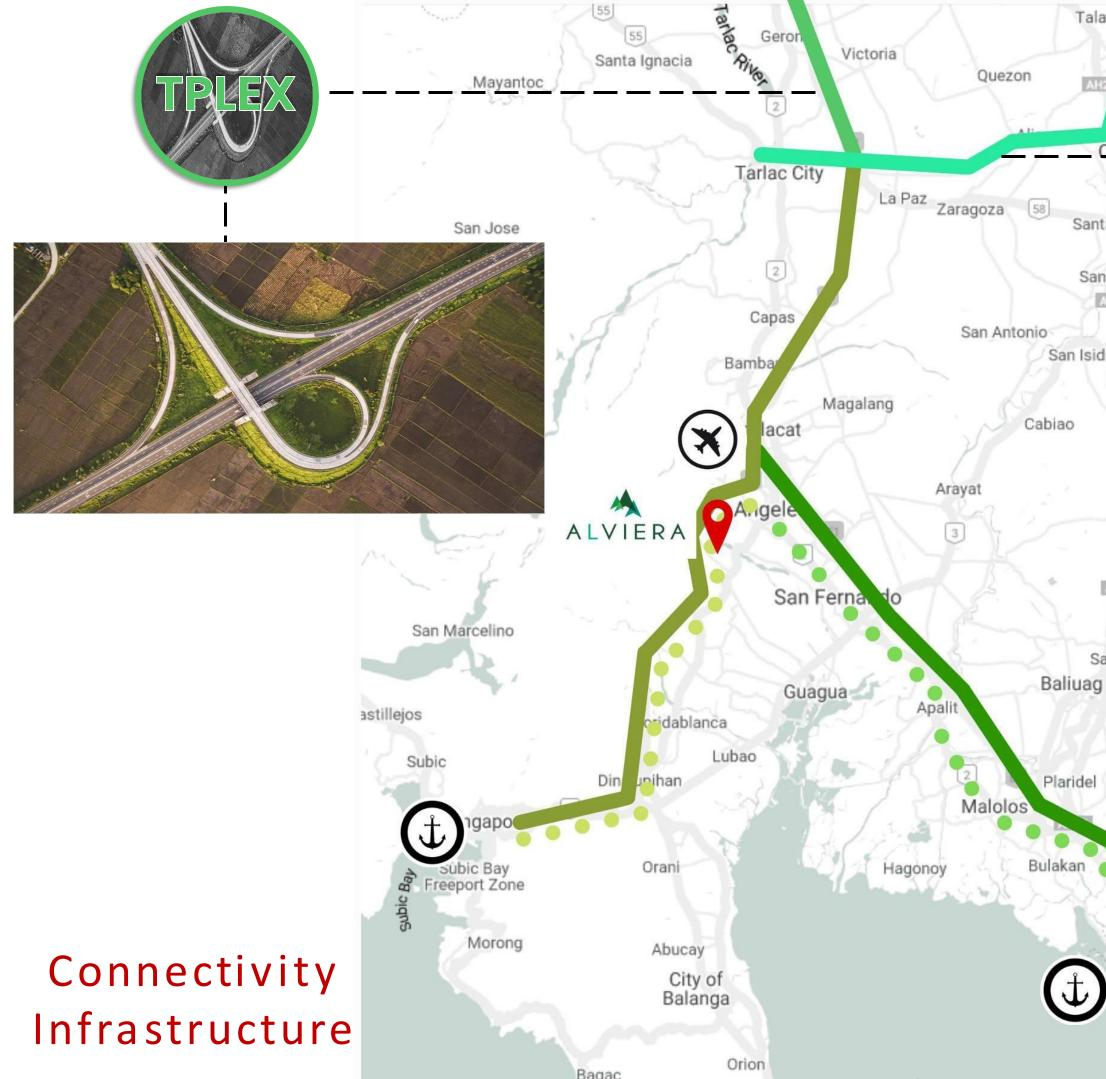
#### REGIONALOFFICES

The district will soon establish national & regional government offices: DOA, Bangko Sentral ng Pilipinas, NBI, DOTr & Supreme Court

# Connectivity Infrastructure







Talaver

Palayan

Cabanatua City

Santa Rosa

San Leonardo Penaranda AH26

San Isidro Gapan City

San Miguel

AH26

San Ildefonso

San Rafael

Caloocan

Valer, vela QL zon City

Manila

Antip

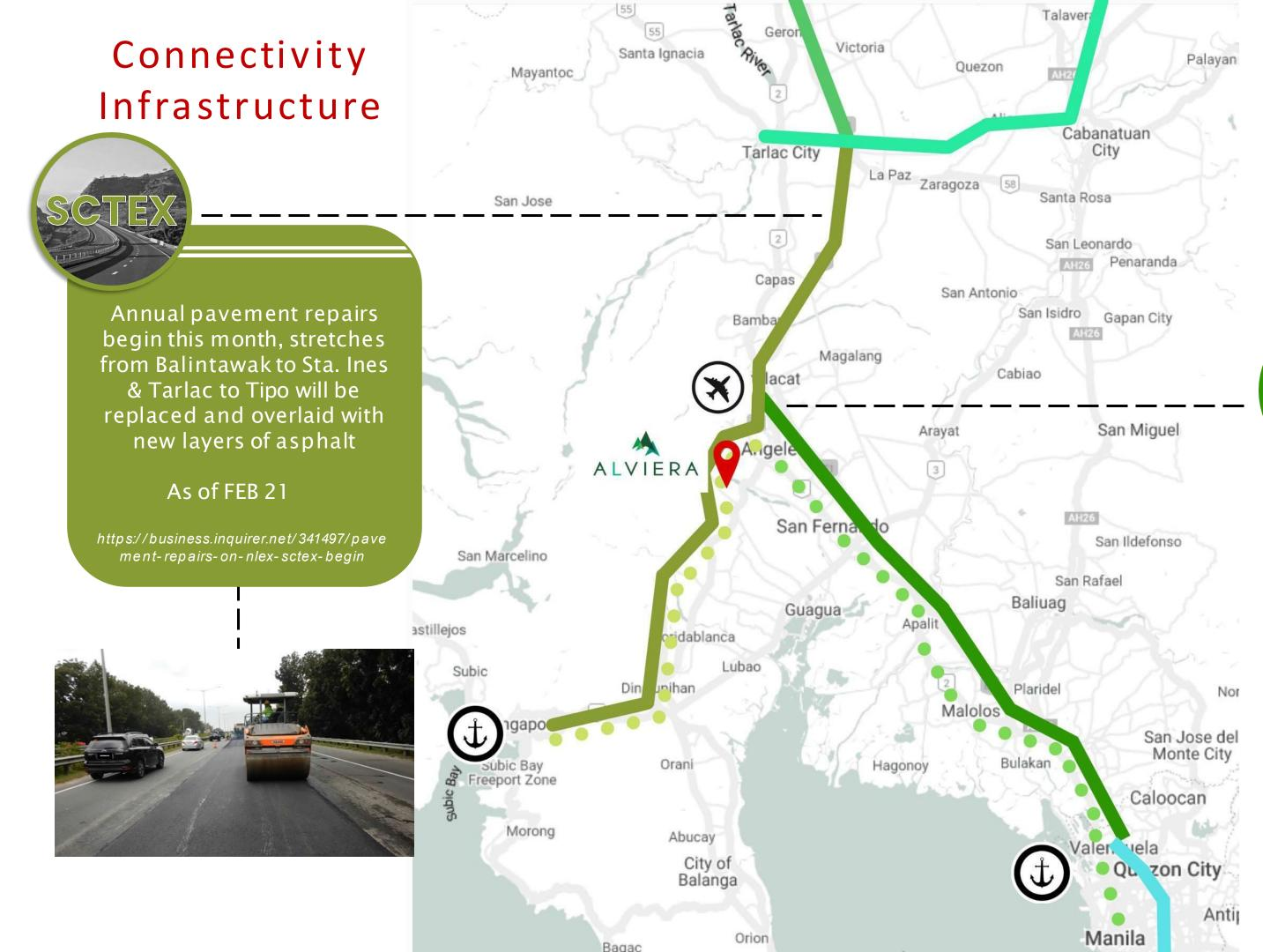


**Completion of entire Central** Luzon Link Expressway (Phase 1 & 2) to push through. Eyeing for travel time of Tarlac to Cabanatuan within 20 mins

#### As of JAN 11

https://newsinfo.inquirer.net/1539049/mar k-villar-vows-to-push-for-completion-ofcentral-luzon-link-expressway









Construction of new twokm expressway section between the existing Mindanao Ave toll plaza and Quirino Highway in Novaliches, QC. Aimed at cutting travel time between Min. Ave and Commonwealth Ave to 10 mins instead of the usual 45 mins

#### As of JAN 8

https://nlex.com.ph/2022/01/08/nlexcompletes-a-dozen-projects-in-2021 announces-2022-expansion-plans/

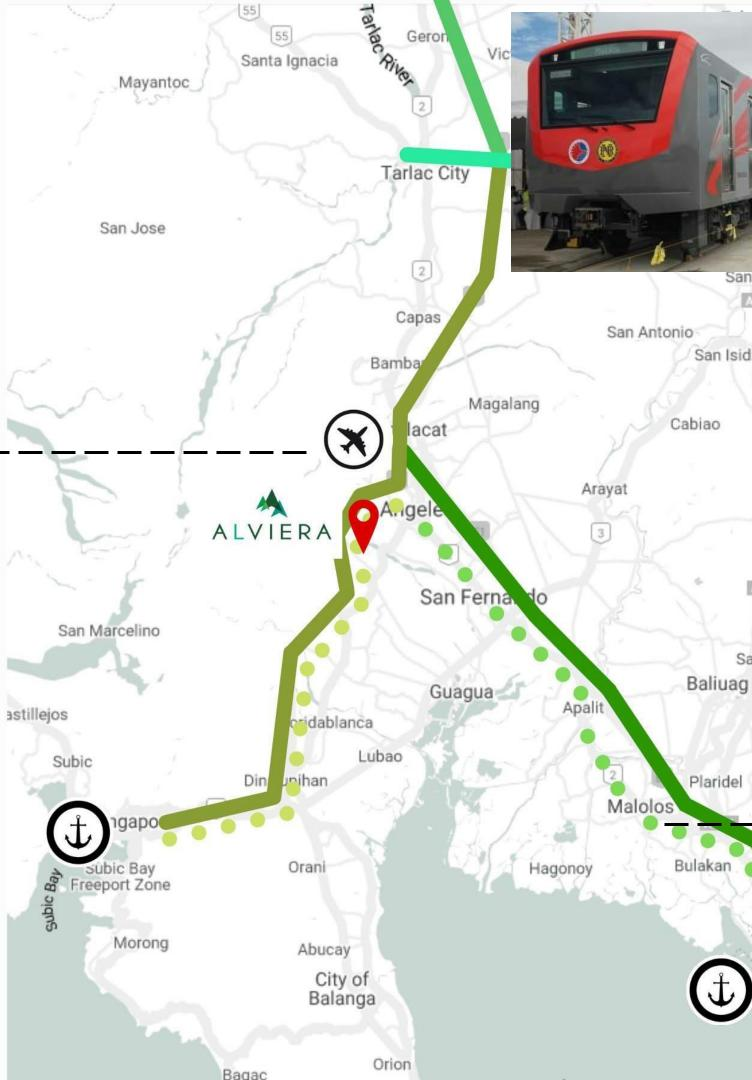


First phase of New Clark City to Clark Airport access road completed. Reducing travel time from New Clark City to other districts of Clark from 45 minutes to about 15 minutes

#### As of FEB 2

https://bcda.gov.ph/news/first-phasenew-clark-city-clark-airport-accessroad-comple

## Connectivity Infrastructure



San Leonardo Penaranda AH26

San Isidro Gapan City

San Miguel

AH26

San Ildefonso

San Rafael

DOTr has begun the inspection of trains purchased. 58 train sets are expected to operate. Once PNR Clark Phase 1 is fully operational, travel time from Tutuban, Manila to Malolos, Bulacan will be 35 mins instead of 1.5 hr

As of JAN 26

https://www.pna.gov.ph/articles/1166440

San Jose del Monte City Caloocan vela /aler.

Anti

QL zon City

Manila



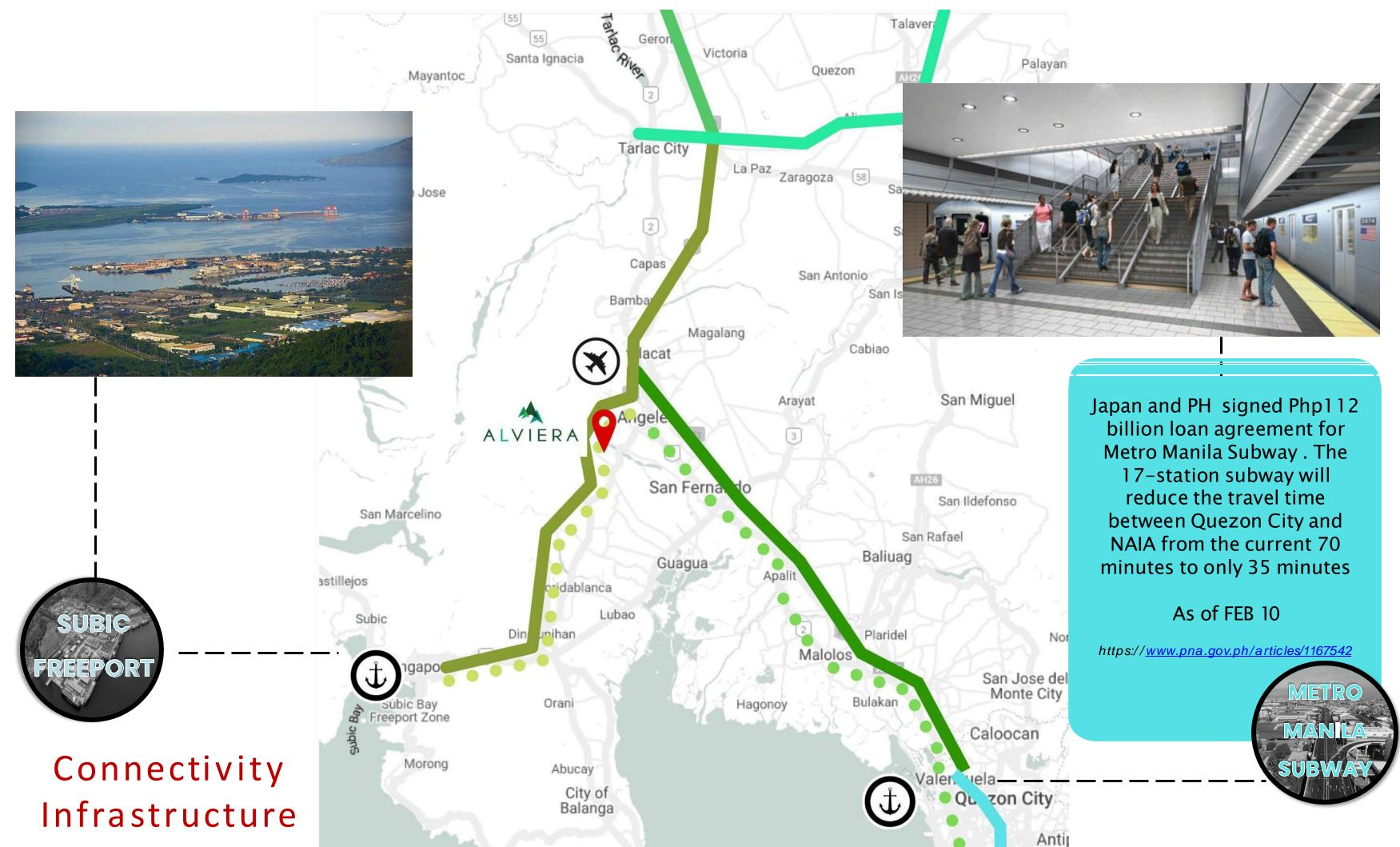


Drainage enhancements were done along Valenzuela NB, and Balintawak SB. Customer service centers also got a makeover with new backlit signages.

#### As of JAN 9

https://<u>www.sunstar.com.ph/article/191760</u> 9/pampanga/business/nlex-completesdozen-projects-in-2021-announces-2022expansion-plans







# Alviera Estate Update



## **RESIDENTIAL COMPONENT**

4,588 units sold ; 7 villages opened; 3 villages ongoing turnover





ALP

1 Village Park Estates

64 units SOLD (94%)

## ALVEO

3 Villages Montala | Greenways | Corvia

#### 1,976 units SOLD (89%)



#### 3 Villages Settings | Northdale | Greendale

#### 2,548 units SOLD (89%)

## INDUSTRIAL COMPONENT



## **INDUSTRIAL PHASE 1**

- 3 Locators Operating: Badan/LTI, Monde Nissin, Heavy Duty Mfg Inc
- 3 locators with intent to construct by 2022 (warehousing)
- AIP1 Population: 512 pax



## **INDUSTRIAL PHASE 2**

- 100% Land Devt
- Ready for Turnover
- 2 locators with intent to construct by 2022 (warehousing and assembly)

### **INSTITUTIONAL COMPONENTS**



#### **HOLY ANGEL** UNIVERSITY (10 has)

Start of School **Operations: 2024** 

#### LA SALLE BOTANICAL GARDENS (23 has)

Start of Ph1 Operations: 2024





#### MIRIAM COLLEGE (10 has) Site Turnover July 2021 Groundbreaking : March 19, 2022 • Start of School Operations: 2023 •

## **ESTATE INFRASTRUCTURE**



## **ROADS & UTILITIES**

- 15km of constructed roads and utilities
- Able to service 400 has of development
- Streetlights: Introduction of Hybrid Streetlamps (Solar & Conventional Power)













- ✓ Wireless: Globe and Smart
- Wired FOC:
  - Converge (AIP ,Resi w/in 2022)
  - Globe (AIP, Resi w/in 2022)
  - PLDT

## INFRASTRUCTURE





## LANDSCAPING

- 400 Trees (Narra, Molave, Balitbitan, Bani) planted in the Estate • including Alviera Country Club
- Target of additional 100 trees in 2022
- Xeriscaping to be implemented in newly activated areas

## **NURSERY OPERATIONS**

- Vetiver Propagation
- Shrubs
- Trees Propagation

## **ALVIERA ACTIVE GROUNDS**

#### Sandbox Re-Opening 1





#### 4 Nursery









#### **Alviera Country Club** 3



## **KTM Riding Academy**





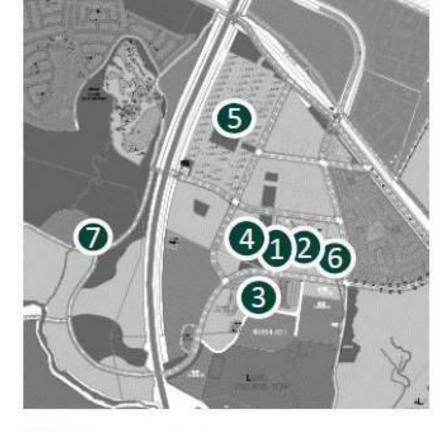
#### **Events Grounds** 6





#### **Existing Activities New Activites**





## **Camp Site**



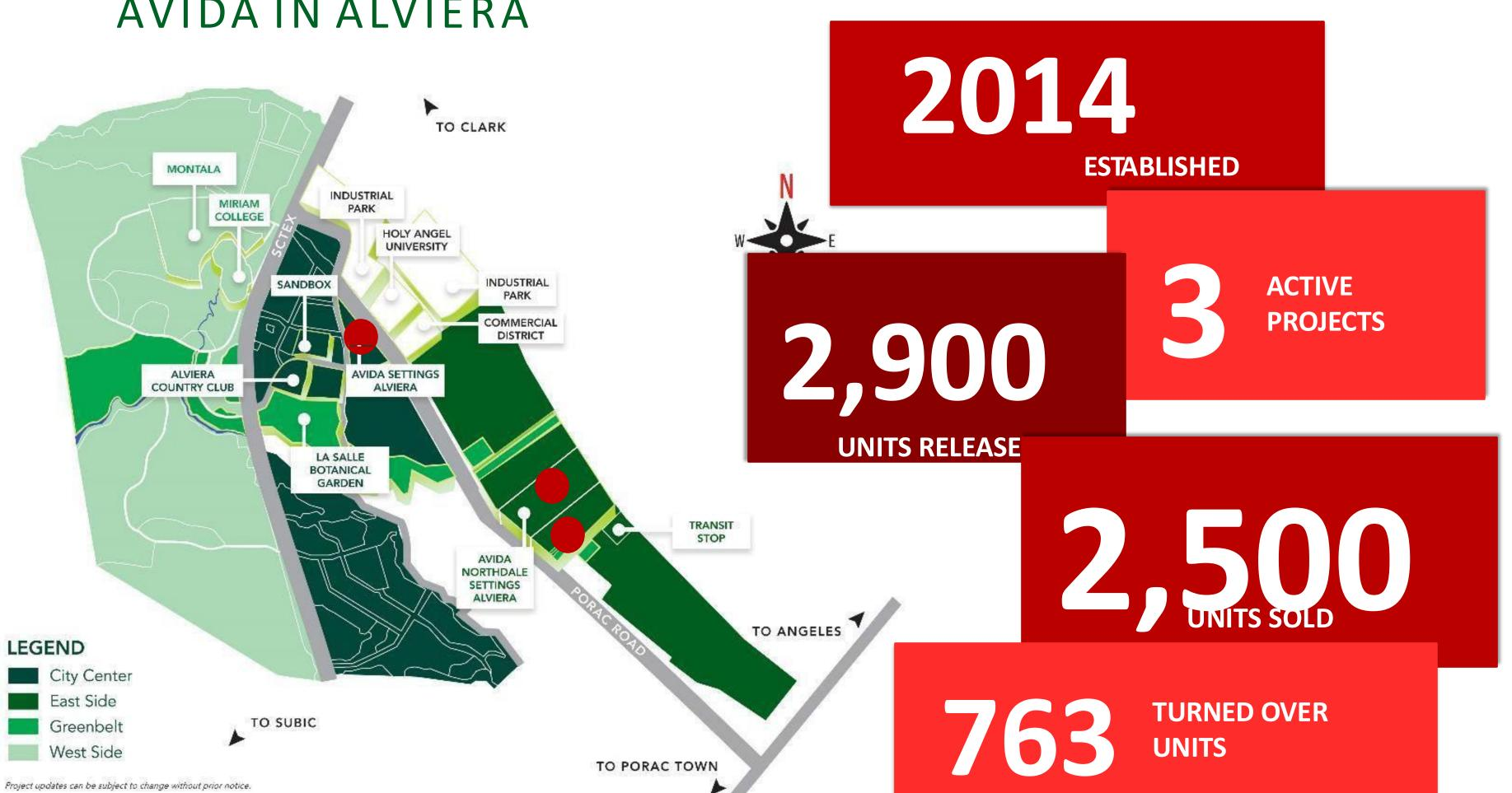


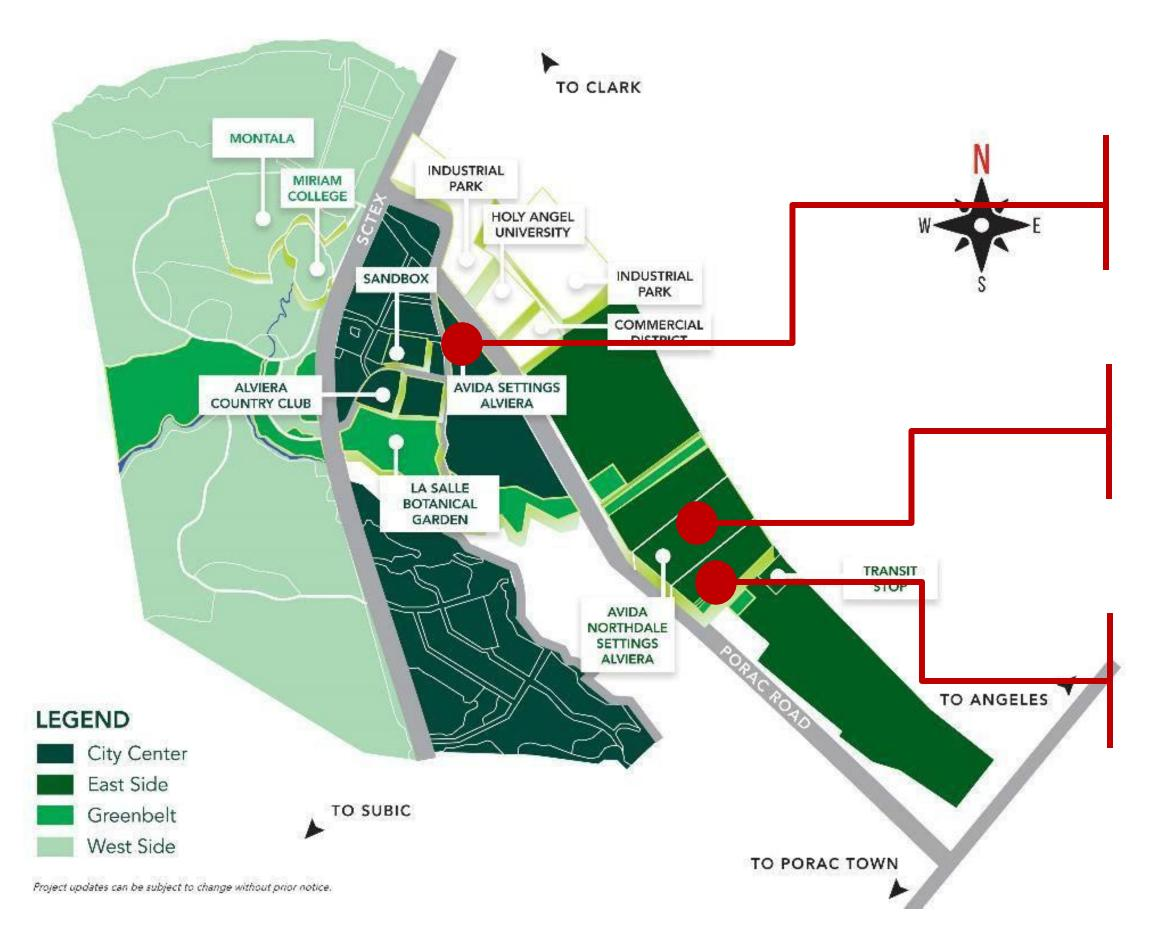




# Avida in Alviera



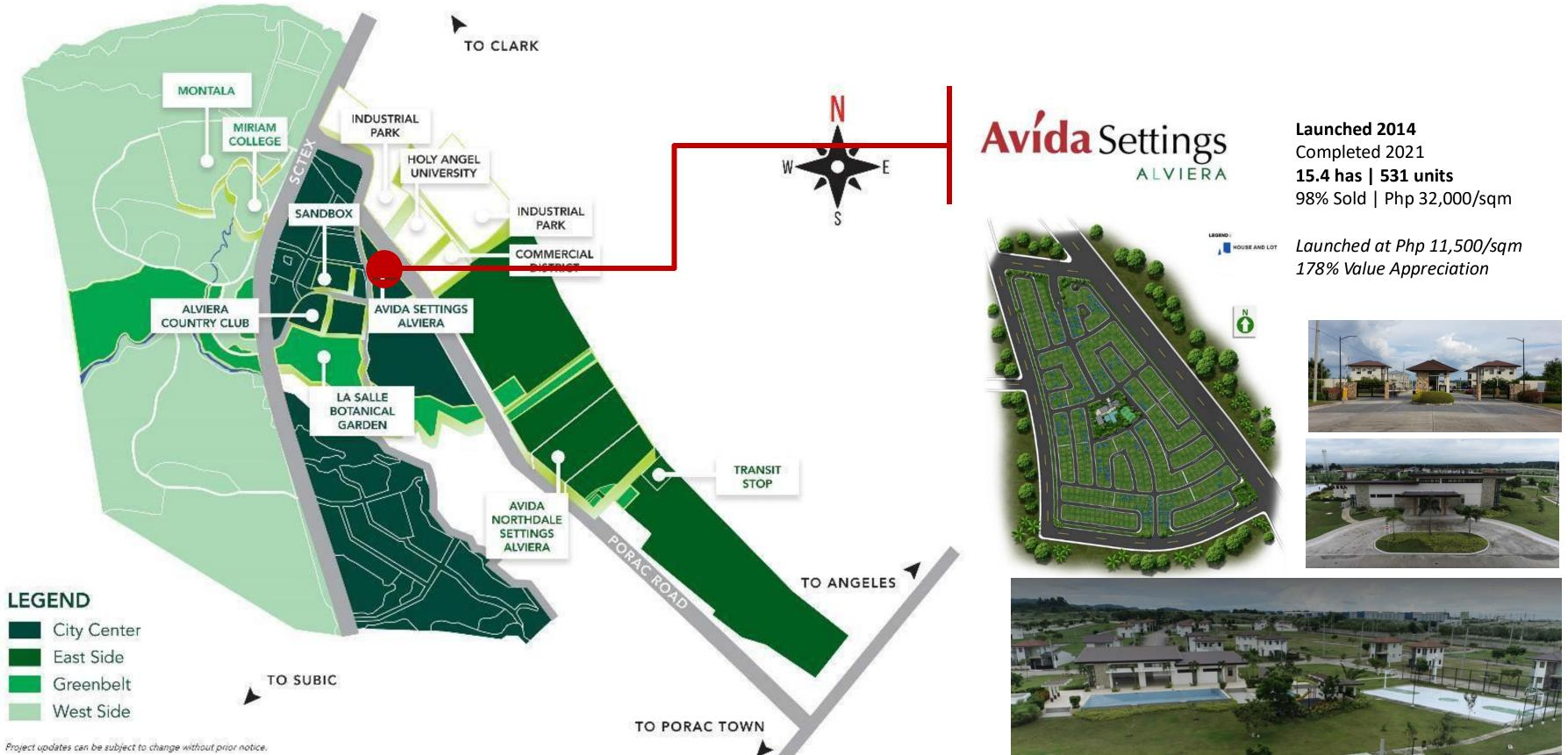






## Avída NorthdaleSettings

Avida Settings Greendale











# Vermont Settings Alviera





## The Location

DANORDANGSAKA



TO REPRATE VIN GER

## Lot Characteristics

203,542 sqm

141.00 M

151.50 M

**H6**=

## Views

Mountail

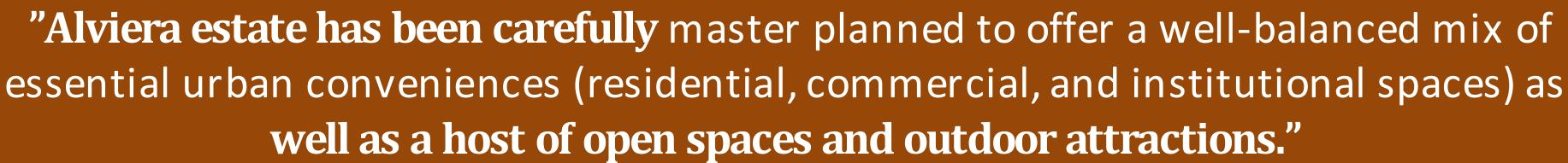
## 203,542 sqm

For presentation purposes only

At. Arayat

# WHERE URBAN MEETS NATURE

ATT D







# "AT HOME IN NATURE"







# "HARMONY IN URBAN NATURE LIVING"



# Vermont settings ALVIERA

## NATURE WITHIN REACH

#### PROJECT DATA

Total Land Area 203,542 sqm

Saleable Area 113,423 sqm

Total Inventory 736 lots

Total Lot Only Units 589 units

Total House & Lot Units 147 units

> Average Lot Size 150 sqm

Parks and Playground 12,882 sqm



### Vermont settings alviera

PROJECT DATA

Total Land Area 203,542 sqm

Saleable Area 113,423 sqm

Total Inventory 736 lots

Total Lot Only Units 589 units

Total House & Lot Units 147 units

> Average Lot Size 150 sqm

Parks and Playground 12,882 sqm



## MAINENTRANCE SITE DEVELOPMENT PLAN

For presentation purposes only

TO DEVELOPMENT

### Vermont settings alviera

#### **LEGEND:**

ESTATE ROAD

Ŕ

- W/O ID (3.4m lane) W/ ID (3.6m lane) PEDESTRIAN ACCESS DECO FENCE
- GUARDHOUSE ISLAND



## Vermont settings alviera

Total Land Area 203,542 sqm

Saleable Area 113,423 sqm

Total Inventory 736 lots

Total Lot Only Units 589 units

Total House & Lot Units 147 units

> Average Lot Size 150 sqm

Parks and Playground 12,882 sqm



### Vermont settings alviera

### PARK 1 SITE DEVELOPMENT PLAN





### Vermont settings ALVIERA

Children and a state

Artist's Perspective

For presentation purposes only

I COLUMN TON AND

aba ta ba

### Vermont settings ALVIERA

Total Land Area 203,542 sqm

Saleable Area 113,423 sqm

Total Inventory 736 lots

Total Lot Only Units 589 units

Total House & Lot Units 147 units

> Average Lot Size 150 sqm

Parks and Playground 12,882 sqm



### Vermont settings alviera

## MAINAMENITY SITE DEVELOPMENT PLAN

PARKING

PARKING

BASKETBALL COURT

DROP OFF

SWIMMING POOLS

CLUBHOUSE

## ermont settings alviera



GAZEBO





### Vermont settings ALVIERA



### Vermont settings alviera

(Star

1.

A Station Services

Total Land Area 203,542 sqm

Saleable Area 113,423 sqm

Total Inventory 736 lots

Total Lot Only Units 589 units

Total House & Lot Units 147 units

> Average Lot Size 150 sqm

Parks and Playground 12,882 sqm



### Vermont settings alviera

### PARK 2 SITE DEVELOPMENT PLAN





Total Land Area 203,542 sqm

Saleable Area 113,423 sqm

Total Inventory 736 lots

Total Lot Only Units 589 units

Total House & Lot Units 147 units

> Average Lot Size 150 sqm

Parks and Playground 12,882 sqm



### Vermont settings alviera

### Sustainability Feature

### ECO YARD environment friendly "Bakuran", extension of the household

### ECO YARD

- Promote project's site resiliency by ensuring well kept landscape areas through production of plant replacement requirement from the nursery
- Support eco-efficiency by converting organic materials into humus for landscape use through composting
- The MRF will use upcycled materials as construction material for the structures



### E C O Y A R D FEATURES

Artist's Perspective

MRF

### COMPOSTING

DRIVEWAY

### ermont settings ALVIERA

1

### NURSERY

### Why Vermont Settings Alviera

### Pampanga as a Growth Center

- ✓ Infra Developments
- ✓ Local & Multi
  - national Companies
- ✓ Property
  - appreciation

### Alviera Estate Living

- ✓ Mixed Use
  - Development
- $\checkmark$  Sustainable and
  - Thriving
  - Community

### (Last) Avida Community in Alviera

- ✓ Entry point to an

For presentation purposes only

Ayala Land Lifestyle

### Vermont Settings Alviera Offering

- ✓ Triple Parks
- ✓ Eco Yard
- ✓ Over-all layout
- ✓ Mountain views
- ✓ Prime Location

# Thank You



For your future investment, contact 📲: **Rochelle S. Suarez** suarez.rochelle@ayalaland-intl.com



### Vermont **SETTINGS** ALVIERA

